# WEC NEW DASHBOARD

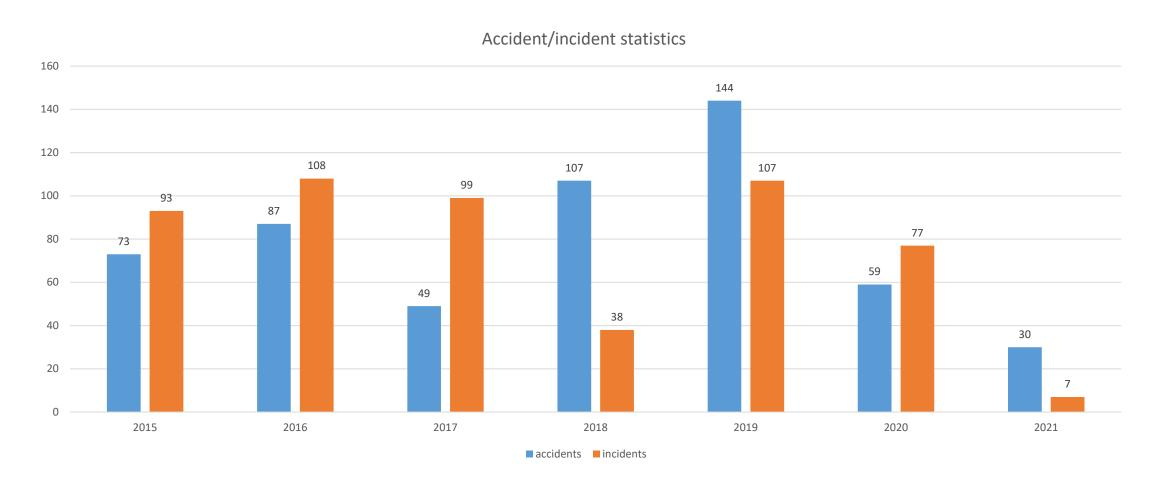
**JULY 2021** 

### **SHEQ Scorecard**

### JULY 2021

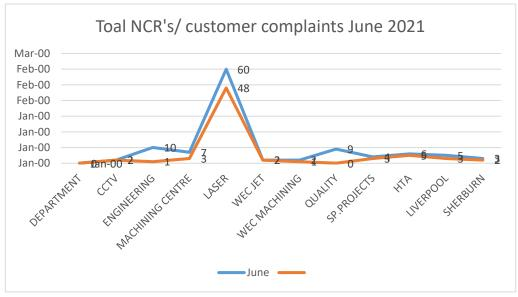
			Sta us	<u> </u>
Subject	Targets	Actions	S	р L
Audits, Events, Assessments Problems (NCR's) Actions	Audits Overdue < % New planning for 2021 ( amended)  targets: OTD from 80%- 85%; Cost of non-quality from 1% to 0.5% Quality meetings: held with all departments in Darwen, WEC Jet, Machining and HTA	Discuss with all departments QA's in the weekly Quality meeting to review all issues and close the complete one s. Average closure of 20 days.	in progress	
Concessions	Expired without resolution none Extended without Action Plan None Regular Reviews None		in progress	
New/ amended/ deleted documents on Document Control Database	Revised system documents: Awaiting signature > - none Pending: Waste Management Policy		in progress	
Calibration	Overdue: Laser list outstanding	Review with each department	In progress	
Training & Competence	Competences & Assessments - outstanding: none. All training records up-to-date		No progress	
Customer Satisfaction (Complaints, Surveys, etc.)	Satisfaction Surveys - none for July. Just repeat work			
Facilities Management	PPM Maintenance Unplanned tasks Overdue Tasks = none All requests are logged through the database	To the schedule		
Org chart	Organisation Chart Changes required in August 2021 – new quality structure to be discussed			
Supplier Quality	Top 5 suppliers (including remote sites)- worst supplier- Atlas Tube Bending Ltd			
Railway Safety Issue Resolution (Inc. Operational Safety)	Railway Safety Issues No work for rail in 2021			
EHS	Near missesYTD7Minor accidentsYTD30Lost Time Accidents3; Riddor=2; Accident rate = 0.18%Close Calls0EnvironmentNo Issues			

## Health & safety performance YTD

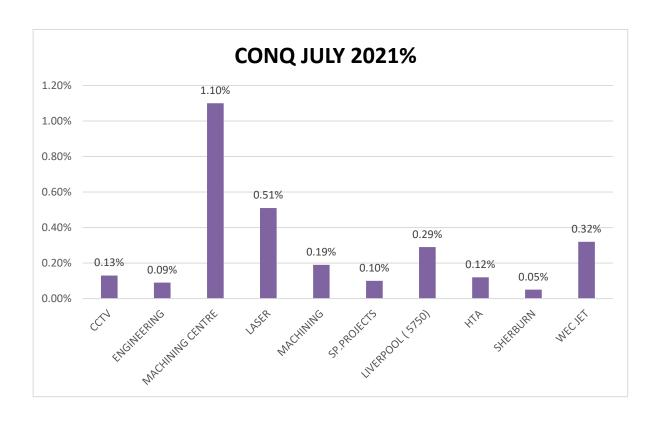


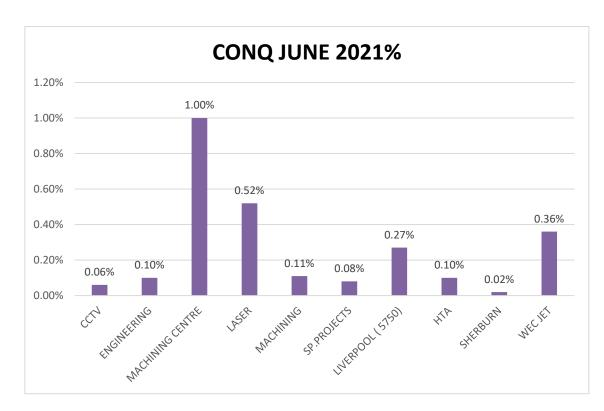
# NCR/customer complaints





### COST OF NON-QUALITY-YTD

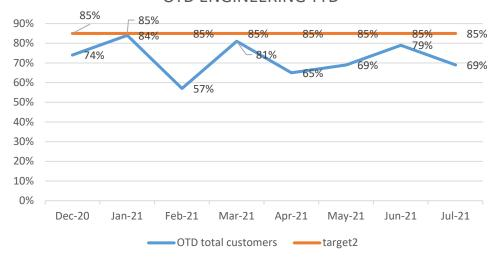




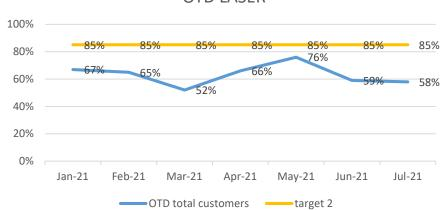
To a target of <0.5%

### OTD PER DEPARTMENT JUNE 2021

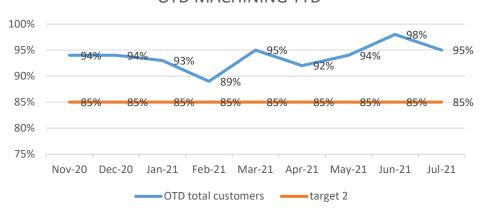
#### OTD ENGINEERING YTD



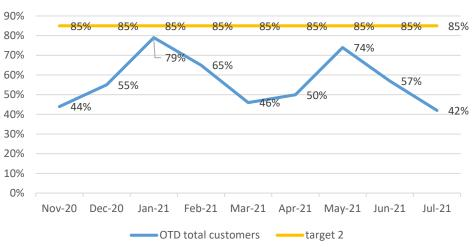
### OTD LASER



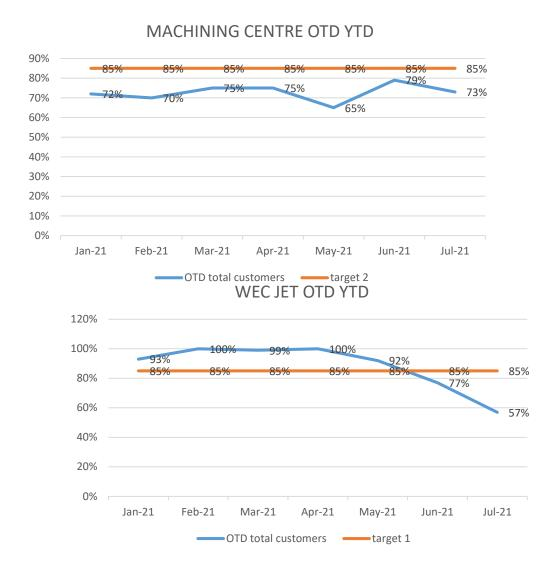
#### OTD MACHINING YTD

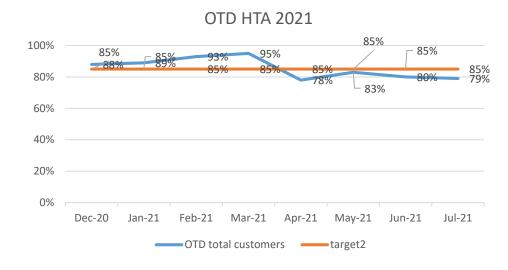


### OTD SPECIAL PROJECTS YTD



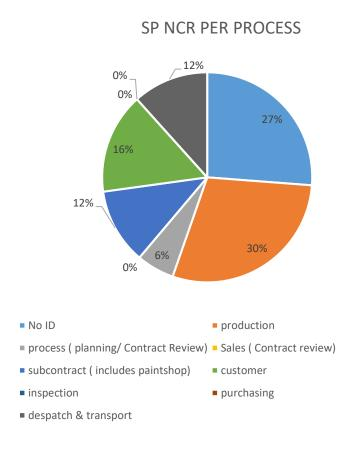
### OTD PER DEPARTMENT JULY 2021





# NCR's per internal process %- SPECIAL PROJECTS

Jul-21	SP
No ID	27%
production	30%
process ( planning/ Contract	
Review)	6%
Sales ( Contract review)	0%
subcontract (includes	
paintshop)	12%
customer	16%
inspection	0%
purchasing	0%
despatch & transport	12%

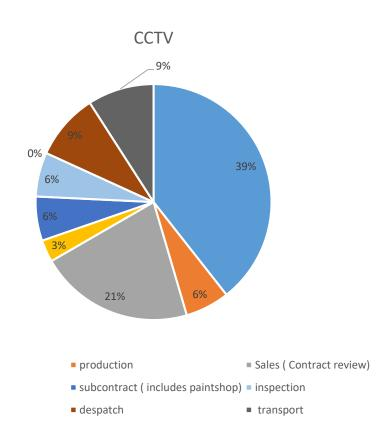


# NCR's per internal process %- CCTV

■ No ID

Processpurchasing

	Jul-21	CCTV
No ID		39%
production		6%
Sales (Contract review)		21%
Process		3%
subcontract (includes		
paintshop)		6%
inspection		6%
purchasing		0%
despatch		9%
transport		9%

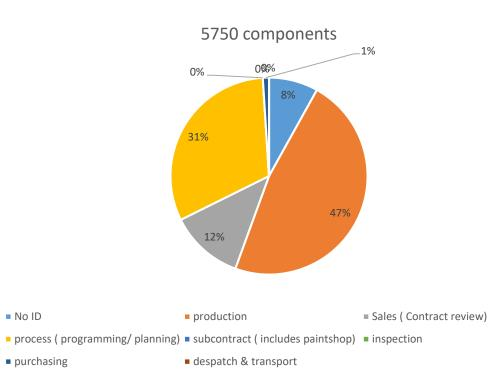


## NCR's per internal process %-5750

■ No ID

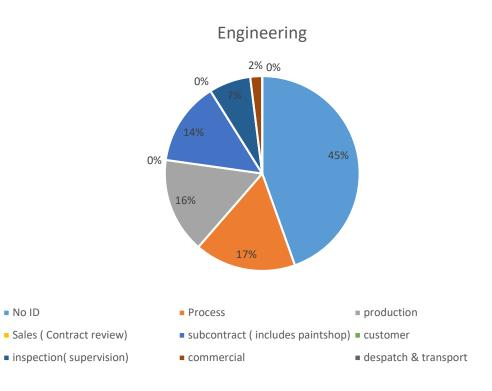
purchasing

	Jul-21	5750
No ID		8%
production		47%
Sales (Contract review)		12%
process ( programming/		
planning)		31%
subcontract (includes		
paintshop)		0%
inspection		0%
purchasing		1%
despatch & transport		0%



## NCR's per internal process %- ENGINEERING

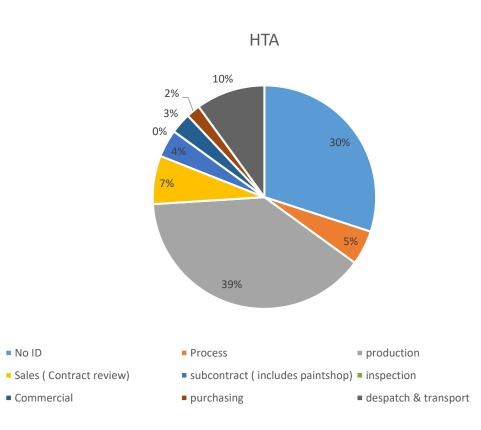
	Jul-21	Engineering
No ID		45%
Process		17%
production		16%
Sales (Contract review)		0%
subcontract (includes		
paintshop)		14%
customer		0%
inspection( supervision)		7%
commercial		2%
despatch & transport		0%



# NCR's per internal process %- HTA

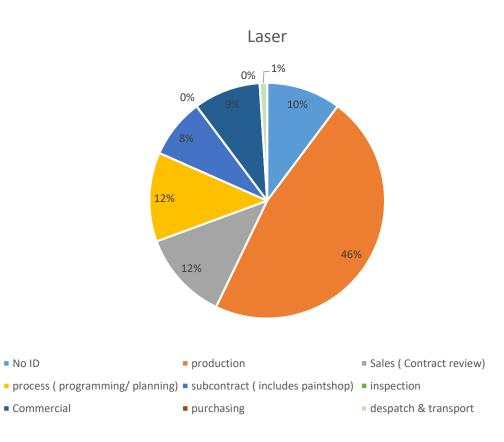
No ID

	Jul-21	HTA
No ID		30%
Process		5%
production		39%
Sales (Contract review)		7%
subcontract (includes		
paintshop)		4%
inspection		0%
Commercial		3%
purchasing		2%
despatch & transport		10%



## NCR's per internal process %- LASER

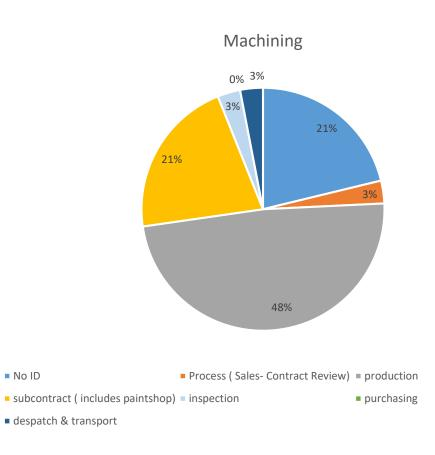
	Jul-21	Laser
No ID		10%
production		46%
Sales ( Contract review)		12%
process ( programming/		
planning)		12%
subcontract (includes		
paintshop)		8%
inspection		0%
Commercial		9%
purchasing		0%
despatch & transport		1%



## NCR's per internal process %- MACHINING

No ID

	Jul-21	Machining
No ID		21%
Process ( Sales- Contract		
Review)		3%
production		48%
subcontract (includes		
paintshop)		21%
inspection		3%
purchasing		0%
despatch & transport		3%

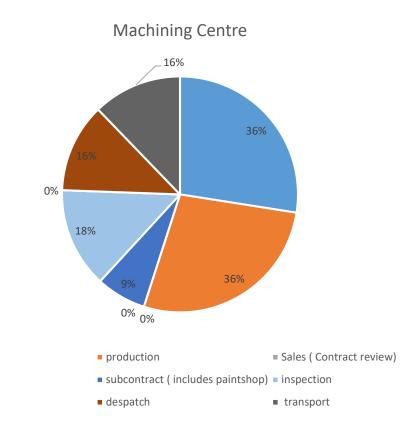


# NCR's per internal process %- MACHINING CENTRE

■ No ID

Processpurchasing

		Machining
	May-21	Ctre
No ID		36%
production		36%
Sales (Contract review)		0%
Process		0%
subcontract (includes		
paintshop)		9%
inspection		18%
purchasing		0%
despatch		16%
transport		16%



### TOP 5 SUPPLIERS YTD

WEC LASER	₹ 4.0
RIGHTON	2.6
ASD METAL SERVICES	2.3
RICHARD AUSTIN	0.7
THYSSEN KRUPP	1.7
USP STEELS	1.0
AC STEELS	0.7
Aalco	1.0
HOLMES DODSWORTH	1.0
ADVANCED STEEL	1.0
5750 COMPONENTS	1.0
NIPRO	1.3
KENLEY WAREHOUSING	1.0
HUB LE BAS	1.3
WEC MACHINING	1.0
SHERBURN	1.3
ATLAS TUBE BENDING	1.3

LEGEND: When a supplier reach 4 level-URGENT ACTION PLAN required

### cumulated score July 2021

